IT'S TIME TO BE WINTER READY

48" SUBZERO EXTENDER SNOWBROOM

Wide blade for quick ice removal. Includes squeegee integrated head.

#2610XB



11-5400

11-5150

15' Working length

15' Working length - 40" Lead

Remains flexible at -85°F (-65°C)

PHILLIPS POLAR AIR

 POWER GRIPTM gladhand extension provides superior coupling uncoupling leverage

 Large coil diameter prevents kinking and provides greater recoil

• Single piece trailer side and three - piece swivel tractor side fittings

Jacketing prevents fractures and provides



World's best-selling snowbrush - often copied, never duplicated. Includes a wide 4" Bear Claw Blade

ALLIANCE WIPER BLADES

#ABP N82 W22 #ABP N82 W24

#ABP N82 W20 #ABP N82 W18

#ABP N82 7522 #ABP N82 7115

#ABP N82 7524 #ABP N82 7520

Specialty blade, more durable in winter.

Available in different sizes:

#ABP N82 W16

#19520



Contact your PARTS EXPERT today for pricing and availability or

to ask about our full range of OE/Aftermarket parts we stock.

FOR ALL OF YOUR TRUCK & TRAILER NEEDS... GIVE US A CALL!

KANSAS CITY:

www.TRANSWEST.com

877.772.9995

BRIGHTON

TRUCK TRAILER RV 20770 I-76 Brighton, CO 80603 877-409-1900 (Se Habla Español)

GRAND JUNCTION

TRUCK TRAILER RV 2236 Sanford Dr. Grand Junction, CO 81505 800-571-5791

HENDERSON

GMC ISUZU 7911 E 96th Ave. Henderson, CO 80640 720-322-7200

DENVER

ALL TRUCK & TRAILER PARTS 1300 W 62nd Ave Denver, CO 80221 877-409-1900

GREELEY

TRUCK TRAILER RV 305 8th St. Greeley, CO 80631 970-353-0731 (Se Habla Español)

LIMON

CHRYSLER DODGE JEEP RAM 2720 6th St. Limon, CO 80828 719-297-3100

FREDERICK

TRUCK TRAILER RV 7550 E I-25 Frontage Rd. Frederick, CO 80516 800-909-7071

KANSAS CITY

TRUCK TRAILER RV

17327 S Outer Rd.

Belton, MO 64012

877-772-9995

SCOTTSBLUFF

SIOUX FALLS

TRUCKS 2101 E. Benson Road Sioux Falls, SD 57104 605-336-6100

FOUNTAIN

TRUCK TRAILER RV

6220 E Champlin Dr.

Fountain, CO 80817

866-685-0569

STERLING CHEVROLET

FORD 1200 W. Main St. 1515 E. 20th St. Sterling, CO 80751 Scottsbluff, NE 69361 970-522-2700 308-635-3701











CHEVROLET















- Reduces cold filter plug point by as much as 30°F
- Contains cetane and restores fuel economy Helps improve lubricity and prevent corrosion
- Prevents ice crystal formation
- ULSD compliant & Biodiesel compatible

#202032



AIR BRAKE ANITFREEZE

- Protects air lines from moisture and freezing
- High purity formula provides protection to system components



STARTING FLUID THE PROPERTY OF A PROPERTY OF

PREMIUM STARTING FLUID

WINTER THAW EMERGENCY

1 at. per 25 gallons, 1 gallon per 100 gallons

Especially effective in biodiesel blended fuels

Prevents fuel filter icing (use one quart per 125 gallons)

DIESEL FUEL TREATMENT

Reduces fuel line and filter clogging

Prevents water separation from fuel

De-ices frozen filters and fuel

Prevents ice crystal build-up

Extends filter life

#202132

- Designed for Diesel Engines
- Produces quick, smooth starting of engines down to -70°F Works under extreme cold conditions
- Contains upper cylinder lubricant and corrosion inhibitors Saves battery and ignition during cold weather
- 50% Ether

#5315



PARTS GUIDE

OE AND FULL MOBILE SERVICE TRUCKS AVAILABLE IN ALL SERVICE AREAS















FALL 2023 OCT- DEC

WWW.TRANSWEST.COM

ADDITIVES & PARTS

ALLIANCE OAT **EXTENDED LIFE COOLANT**

- Approved by All Major Heavy-Duty OEMs For Any On-Road or Off-Road Application
 - 65,829 PPM of Corrosion
 - 1,000,000 mi., 20,000 Hrs., 8 Years' Service Interval

GROUP 31 ALLIANCE BATTERIES

Dilution of up to 25%

with other coolants Patented Formula

OAT ELC 50/50 (1 Gallon) - #OWI AMAB53 OAT ELC Full Strength (1 Gallon) - #OWI AMAOB3

- Superior Engine Component Protection
- Reverse Compatible





WHY ALLIANCE OAT?

- Not Harmful to Aluminum Components
- Sold in Gallons, Drums and Bulk





TIRE CHAIN CARRIER

Fits Most Garbage Trucks

Fits 11-24.5

Fits 11-22.5

Fits 11-24.5

Heavy Truck - Wide Base | Super Singles/Wide Base

- Strong heavy-duty design, body built of high strength, zinc plated steel
- Sturdy frame mount design- light but strong. (Weighs only 25lbs. empty)
- Locking diamond plate aluminum cover
- Removable lid option available upon request.
- Only 8" wide, space saving mount

#233-1



WE ALSO SELL CHAIN TIGHTENERS

TIRE CHAIN

TIGHTENERS

2 Tighteners per set #103

SNOW PLOW LAMPS

DON'T GET CAUGHT

OUT IN THE COLORADO

WINTER WITHOUT CHAINS!

1 2247 SC

H 2249 SC

1 2255 SC

H 3269 SC

H 4247 SC

1 4249 SC

SEPTEMBER 1ST TO MAY 31ST

all commercial vehicles traveling on I-70 between

milepost 133 (Dotsero exit) and milepost 259

(Morrison exit) must carry sufficient chains to be

in compliance with the Colorado chain law.



BUILT FOR THE HARSHEST ENVIRONMENTS

Grote's new LED heated snow plow lamps feature an integrated sensor that activates automatically to melt away snow and ice from the lamp's surface.

DOT and FMVSS certifications, along with our 2-year warranty, provide peace of mind when using these high-end lamps in extreme conditions.

Additional features include 12-30 VDC operation and a DT series connector harness. Our newly designed retail packaging acts as an attractive and informative sales tool.

PRODUCT SPECIFICATIONS

MATERIALS:

pewag TIRE CHAINS

Heavy Truck - Singles

Heavy Truck - Singles

Heavy Truck - Duals

Heavy Truck - Duals

Heavy Truck - Singles Fits 11-22.5

ON-HIGHWAY AND OFF-HIGHWAY +

OTHER SIZES AND APPLICATIONS ALSO AVAILABLE

Housing Material: Die-Cast Aluminum Lens Material: Glass

ELECTRONIC CHARACTERISTICS:

Connector Type: 6-pin DT Input Voltage: 12V-30V Power Draw: 3.5A at 12V High + Low 8.34A at 12V Heated High + Low

Low Beam: 22/40W (Heated) High Beam: 44/60W (Heated)

OPTICS:

Projector Beam

SIOUX FALLS PARTS EXPERT: 605.336.6100

RATINGS AND COMPLIANCES:

FMVSS 108 / HB: SAE UB3; LB: SAE LB3V Ingress Protection: IP67



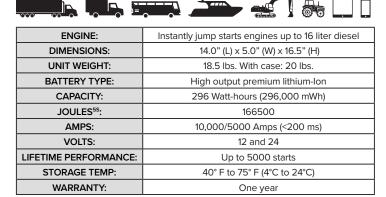


Right & Left Lamps (Pair)

JUMP PACKS

10,000/5000 Amps • 166500 Joules⁵⁵ • 12/24 Volts

24V INVENTORY ARRIVING LATE NOVEMBER

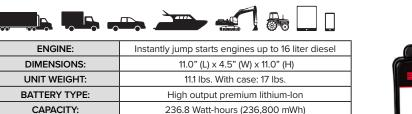






The lightweight and compact Start-All Jump-Pack® was designed with the largest and most challenging engine starts in mind. The Start•All Jump•Pack® 12/24V offers 10,000A of starting power and 166500 joules^{5s} of power, making it capable of jump-starting every type of vehicle and equipment, including: semi-trucks, motorhomes, coaches, buses, mining, agricultural, construction, and vocational equipment. The Start-All Jump-Pack® 12/24V utilizes Protect•All® Safety Technology, making it easy to connect to any 12V or 24V battery safely and features portable power charging for all your digital needs.

10,000 Amps • 133200 Joules 55 • 12 Volts

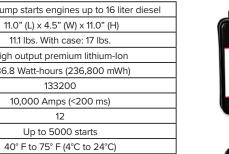


133200

12

Up to 5000 starts

One year





Lightweight! Only 11.1 lbs.!

Built to last, the 10,000A, 133200⁵⁵ joules, 12V Start•All Jump•Pack® starts the toughest engines on demand. The Start•All Jump•Pack® is equipped with proprietary technology, which provides an instantaneous energy transfer to the battery the moment the cables are properly connected, which maximizes jump-starter performance.



JOULES^{5S}:

AMPS:

VOLTS:

LIFETIME PERFORMANCE

STORAGE TEMP:

WARRANTY



Value Battery (925 CCA) - #A31S925VL

Dual Purpose (900 CCA) - #AE7T31

• Starts the first time every time

Resists vibration and corrosion

IF YOU EXPECT YOUR TRUCK TO

START THE FIRST TIME EVERY TIME,

Features heavy-duty construction and maintenance-free design

Optimized to deliver even power for starting and accessory loads

LOOK NO FURTHER THAN ALLIANCE

Superior power performance for powering multiple accessories in the cab and trailer

Specially designed to handle the load of multiple, power hungry accessories

Premium Battery (1000 CCA) - #AE1131XMF AGM (1000 CCA) - #AE9F31

COLORADO PARTS EXPERT: 877.409.1900